

Check the Scene

Is it Safe? More resources?

Number of Victims

Their general condition

Look for witnesses

Look for possible causes of

the illness or injury

Focused Survey-

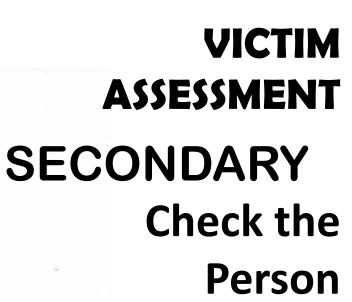
Check Vital Signs

Skin Color ~ Temperature ~ Respiratory Rate ^

Pulse

Check Head to Toe looking for bruises,

bleeding, broken bones, etc.



HEAD TO TOE

Check for


Responsiveness

Check Breathing

Check Severe

Bleeding





Re-Check Time Permitting

Still Safe?

Any New Resources Available? Emergency Responders on the way?

Any changes in the person's breathing?

Are there signs the person is in shock?

Is your initial care still working?

Did you miss any signs on the initial assessment?

IF THE VICTIM	THEN
May have spinal or head injuries	Do not elevate legs.
	Immobilize head/neck do not move victim unless scene unsafe
May have experienced a stroke	Reassure and maintain communication with victim
	If safe to do so position victim on affected side
Is having difficulty breathing	Place the victim in a semi-sitting position or a position of
	comfort
Has fracture(s) of the lower limbs	Do not elevate legs
Shows shock symptoms	Place the victim in a supine position, and elevate legs
	approximately 6-12 inches

HEART ATTACK / CORONARY EVENT

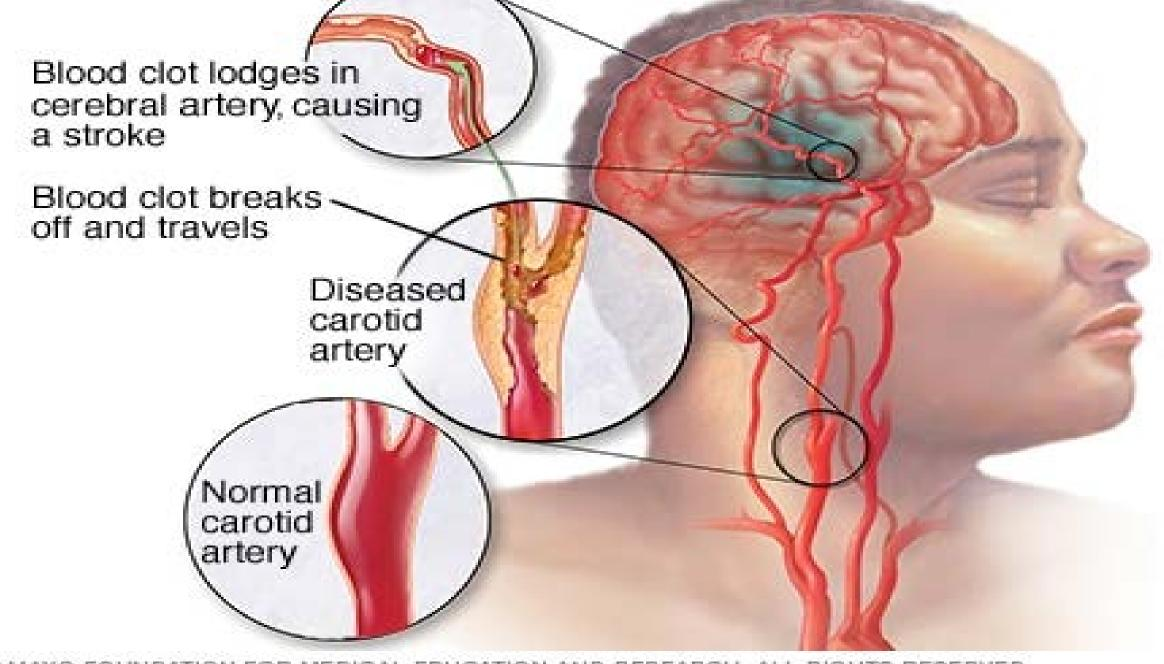




CAN THEY FOLLOW
SIMPLE COMMANDS
"OPEN YOUR EYES"
or
"CLOSE YOUR
MOUTH"

ALTERED
MENTAL
STATUS

POST Web Module Mental Health Update - 2 hours



B E F A S T













BALANCE

Sudden loss of balance?

EYES

Loss of vision in one or both eyes?

FACE

Face looks uneven?

ARMS


Arm or leg weak/ hanging down?

SPEECH

Speech slurred?
Trouble speaking or seem confused?

TIME

Call 911 now!





Diabetic emergency

What does it look like?











Mood changes

Trembling

Paleness

Sweating

Dizziness







Headaches



Extreme Tiredness



Increase/decrease in hunger


If any of these symptoms occur:

- Find out if the person has diabetes.
- If they are capable, ask the person to measure their blood sugar level.
- If they are capable, help them to treat themselves with sugar or glucose as needed.
- If the person is unconscious, does not respond to treatment or is not behaving safely, call emergency services or get the person to a doctor or health clinic immediately.



DD.






CIRCUMSTANCES OF THE LEGISLAND OF THE PERSON OF THE PERSON

ONC FALLS TO PERINE TITE

LOW BLOOD SUGAR(GLUCOSE)/HIGH INSULIN









SIGNS AND SYMPTOMS





Cushion the head (pillow, your hand, etc.)

Keep uninvolved people away











HALLUCINATION



SEVERE ABDOMINAL PAIN

ACTIVATE EMS
MONITOR CABs
KEEP WARM

DRUG EMERGENCIES

TREATMENT

Reassure them
Keep warm
IDENTIFY
SUBSTANCE IF
POSSIBLE
ACTIVE EMS

NALOXONE (MUST BE TRAINED)

ALCOHOL EMERGENCIES

TREATMENT

Reassure them

Keep warm

Check for any injuries or

other medical conditions

Place in recover position

(do not make them vomit)

Monitor CAB's





FIRST

Contractions are far apart but become more frequent.

At full dilation, the cervical opening is approximately 10 cm or 4 inches

SAFE TO **TRANSPORT** SECOND

Childbirth **Contractions are** occurring less that two minutes apart.

The woman feels an urge to bear down, and/or crowning is present/bulging perineum

The amniotic sac has ruptured (water has broken), if amniotic sac is outside vagina, tear/remove it before delivery of baby's head

Prepare for delivery

THIRD

Delivery of placenta



NEWBORN FAILS TO
BREATH

ASSIST BREATHING 1ST
PRIORITY/BEGIN CPR

PRESENTATION

TRANSPORT IMMEDIATELY

K B Ν EE 0 ES Η P R Α Ν SP М Ε DI Α TE LY N

DELAYED DELIVERY

(OLDER WOMEN)

GREATER RISK OF COMPLICATION

TRANSPORT IMMEDIATELY

EXCESSIVE VAGINAL BLEEDING

TREAT FOR SHOCK
ABSORB BLOOD
TRANPORT IMMEDIATELY